

MAINE MEDICAL ASSOCIATION

Guy Raymond, MD President • Lisa Ryan, DO President-Elect • Brian Pierce, MD Chair, Board of Directors Gordon H. Smith, Esq. Executive Vice President • Andrew B. MacLean, Esq. Deputy Executive Vice President

TESTIMONY OF THE MAINE MEDICAL ASSOCIATION

IN SUPPORT OF

L.D. 1578, AN ACT TO INCREASE HEALTH SECURITY BY EXPANDING FEDERALLY FUNDED HEALTH CARE FOR MAINE PEOPLE

Joint Standing Committee on Health & Human Services Room 209, Cross State Office Building Wednesday, January 15, 2014, 9:00 a.m.

Good morning Senator Craven, Representative Farnsworth, and Members of the Joint Standing Committee on Health & Human Services. I appreciate the opportunity to speak today in support of LD 1578 and accepting federal dollars to provide health coverage for over 69,500 low-income Mainers. My name is Amy Madden, and I am a physician practicing family medicine at Belgrade Regional Health Center. I am also here representing the Maine Medical Association as chair of the Association's Legislative Committee.

The MMA is a professional association representing more than 4000 physicians, residents, and medical students in Maine whose mission is to support Maine physicians, advance the quality of medicine in Maine, and promote the health of all Maine citizens.

As a family doctor at a federally qualified health center, I know what happens when people are in need of medical care but lack insurance or are underinsured. I am here today to advocate on their behalf. The people who would be covered under this expansion are a lot of people in my community – they build our houses, cut our trees, plow our driveways, provide our firewood – they are working and providing for themselves and their families but have neither employer-based benefits nor the disposable income to purchase health insurance. When they get sick, they are at risk of significant financial compromise despite our best efforts to connect them with charity care and reduced fee services. Needless to say, they are not getting the basic preventive care that is provided to those of us who have insurance.

I do not think that anyone wishes to limit Mainers' access to health care for any other reason than concerns of what health care is costing our state. What we are seeing nationally, however, is a slowing in healthcare costs. It's too soon to say if this is a reflection of the changes

to the healthcare system or a response to our economic downturn of the past 5 years. One thing is for certain – the message has been received. The status quo is untenable. Providers of healthcare, as stewards of healthcare resources, must embrace our responsibility in providing value – giving appropriate, high quality care while at the same time avoiding waste and unnecessary expenditures.

Maine has been at the forefront of the changes that are necessary to bend the cost curve in medicine, which is why I want to impress upon you that Maine is uniquely positioned to use these expansion dollars well. In fact, the work of MaineCare, Maine Quality Counts, the Maine Health Management Coalition, HealthInfoNet and others are why Maine was one of only six states in the nation to be awarded a \$33 million dollar "State Innovation Model" grant by the federal government to continue our efforts to achieve the "triple aim" – attaining excellent population health through high quality experience of care, all for the right cost. The kinds of efforts going on in our state as we work to achieve the "triple aim" are impressive:

- Accountable Care Organizations such as those in which the State Employee Health Commission is engaged with several hospital systems, and MaineCare's new Accountable Communities initiative
- Patient Centered Medical Home pilot project now involving over 75 primary care practices and representing over 350,000 patients
- Maine Health Management Coalition's publically reported data that will allow us to compare hospitals and providers not only on quality but also on the cost of care
- The "Choosing Wisely In Maine" initiative led by Maine Quality Counts, helping providers and patients work together to make smart and effective healthcare choices while avoiding over-testing and unneccessary interventions

This impressive work being done in your communities holds the promise to help us bend the cost curve of healthcare – not by limiting access or reducing services, but by rethinking and improving the systems by which we can deliver high-quality and high-value care.

These examples are evidence of why I know Maine will use these expansion funds well, delivering on the promise of quality and value while providing basic health care to more of our population. Now is not the time to shy away from opportunities to cover more people in our state. Instead, we should find the courage to do the right thing.

I appreciate your time as you consider this important issue. I am happy to take any questions.

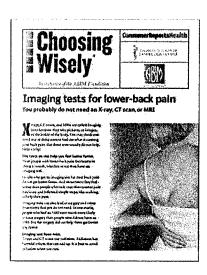
Choosing Wisely in Maine



<u>Choosing Wisely</u> is an initiative of the <u>ABIM Foundation</u> to help physicians/health care providers and patients **engage in conversations** about the overuse of tests and procedures and support physician/health care providers efforts to help patients make smart and effective care choices.

Recognizing the importance of physicians/health care providers and patients working together, leading medical specialty societies, along with <u>Consumer Reports</u>, have joined Choosing Wisely to help improve the quality and safety of health care in America.


As part of Choosing Wisely, each participating medical specialty society has created lists of <u>"Five Things Physicians/Health Care Providers and Patients Should Question"</u> that provide specific, evidence-based recommendations physicians and patients should discuss to help make wise decisions about the most appropriate care based on their individual situation.



Things Maine Providers and Patients Should Question

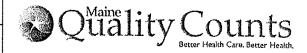
Through the guidance of the Choosing Wisely in Maine Leadership Group composed of physicians and other providers, consumers, employers, payers and other key stakeholders, *Choosing Wisely in Maine* has identified these focus areas:

- 1. <u>Cardiac imaging (EKGs, stress tests, cardiac catheterization) for patients at low risk for heart disease</u>
- 2. Imaging tests (CT scan, MRI) for low back pain
- 3. Antibiotics for upper respiratory infections
- 4. <u>Imaging tests (CT scan, MRI) for uncomplicated headaches</u>
- 5. Bone-density (DEXA) scans for low-risk women
- 6. <u>Sleeping pills or sedatives (e.g. benzodiazepines) for insomnia, agitation, or delirium in older adults</u>
- 7. Opioids or butalbital as pain medications for treating migraine headaches



ConsumerReportsHealth





5 QUESTIONS to Ask Your Doctor Before You Get Any Test, Treatment, or Procedure

- Do I really need this test or procedure? Medical tests help you and your doctor or other health care provider decide how to treat a problem. And medical procedures help to actually treat it.
- What are the risks? Will there be side effects? What are the chances of getting results that aren't accurate? Could that lead to more testing or another procedure?
- Are there simpler, safer options? Sometimes all you need to do is make lifestyle changes, such as eating healthier foods or exercising more.
- What happens if I don't do anything? Ask if your condition might get worse or better if you don't have the test or procedure right away.
- How much does it cost? Ask if there are less-expensive tests, treatments or procedures, what your insurance may cover, and about generic drugs instead of brand-name drugs.

Use the 5 questions to talk to your doctor about which tests, treatments, and procedures you need — and which you don't need.

Some medical tests, treatments, and procedures provide little benefit. And in some cases, they may even cause harm.

Talk to your doctor to make sure you end up with the right amount of care — not too much and not too little.





HEALTH POLICY REPORT

Mary Beth Hamel, M.D., M.P.H., Editor

Health Care Spending — A Giant Slain or Sleeping?

David Blumenthal, M.D., M.P.P., Kristof Stremikis, M.P.P., M.P.H., and David Cutler, Ph.D.

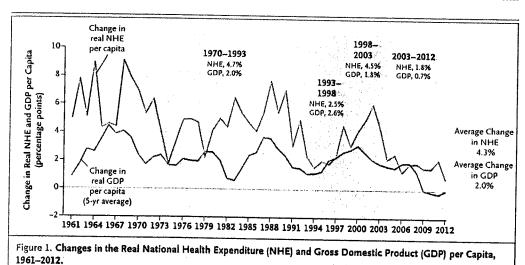
The health care system is confronting a shocking surprise: slow growth in cost. According to U.S. government actuaries, real spending for health care increased a scant 0.8% per person in 2012, slightly less than the real gross domestic product (GDP) per capita. In contrast, since 1960, spending has increased an average of 2.3 percentage points more than GDP growth (Fig. 1). The yearly gap between increases in health spending and GDP growth explains why national health expenditures jumped from 5% of the GDP in 1960 to 18% in 2011.

The recent moderation in spending is good news for payers of the health care bill, but analysts are divided about what to make of it. On the one hand, some believe that the Great Recession of 2007–2009 and the nation's very slow recovery can explain ebbing increases in health care costs. Writing recently in the Journal, Fuchs¹ described how — with rare exceptions — trends in health spending have always tracked with trends in the general economy. The implication is that health care costs will probably surge as the economy recovers.²

On the other hand, some analysts (including one of us) believe that the slowdown exceeds what trends in the GDP would predict and that the past may no longer be prologue.^{3,4} They theorize that public and private efforts to control health spending, including features of the Affordable Care Act (ACA), may finally be working.

The purpose of this report is to explore this debate about national health expenditures and to understand its implications. We start by reviewing historic trends in health care spending and efforts to control them. We then probe further the rationales for seeing the recent slowdown as either temporary or likely to endure. We conclude by discussing possible consequences and policy responses should either the optimistic or the pessimistic scenario prevail.

A central finding of our analysis is that, regardless of what happens to cost trends, current spending is far higher than needed, and it demands continued efforts at cost control, including implementation of new ACA provisions. In recent months, many independent groups have put forth cost-control ideas that build on the health



reform law and suggest common strategies that should be pursued to improve efficiency in the health system. dled, and providers merged in part to gain negotiating leverage with managed-care organizations and to raise prices. Health care costs in the

A BRIEF HISTORY OF HEALTH CARE SPENDING

Growth in national spending for health care escalated rapidly after the enactment of Medicare and Medicaid in the 1960s, and it remained high in the 1970s and 1980s. Between 1970 and 1993, the real increase in health spending per person exceeded growth in the GDP per capita by 2.7% percentage points annually.

This increase hit the federal budget hard and prompted dramatic, repeated, bipartisan federal efforts to rein in costs. In 1971, Republican President Richard M. Nixon imposed federal wage and price controls on the U.S economy, including the health sector. Health spending decreased in the short term, but prolonged wage and price controls were politically and economically unsustainable. Costs surged immediately after the government lifted controls in 1975.

President Jimmy Carter, a Democrat who succeeded Nixon, made controlling health costs one of his key domestic priorities. His first major health initiative was legislation to control hospital costs. To head Carter off, hospitals began a voluntary cost-containment effort that slowed cost increases briefly. This effort crumbled as soon as Congress defeated Carter's bill.

In 1983, under Republican President Ronald Reagan, the federal government tried again to tamp down hospital expenses by introducing the now familiar diagnosis-related-group system. Although hospital costs decreased at first, spending in other areas accelerated,9 and real per capita increases in health costs averaged 5.5% in the 1980s.

After these failed governmental initiatives, the private sector stepped in. Following the demise of the health plan proposed by Democratic President Bill Clinton in 1994, employers and payers took a sharp turn toward managed care. Like some previous efforts, managed care achieved temporary success. Both absolute increases in health spending and the gap between health spending and GDP growth decreased significantly. However, with the backlash against managed care in the late 1990s, the effectiveness of many cost-containment provisions dwin-

dled, and providers merged in part to gain negotiating leverage with managed-care organizations and to raise prices. Health care costs in the early 2000s resumed their relentless upward arc, though they began to moderate slightly toward the middle of the decade.

In contrast to this history, the experience of the past few years is particularly unusual. Economists typically explain growth in health spending with reference to growth rates in the current GDP and the GDP in the recent past. Adjusted for the effect of slower economic growth, increases in medical spending averaged almost a full percentage point less than would have been predicted in 2011 and 2012.^{3,10}

CAUSES OF INCREASES IN HEALTH CARE COSTS

A good deal of work has gone into understanding the growth in medical costs. There is, of course, general inflation, which raises the costs of wages, energy, and supplies. Economists typically exclude inflation from their analysis of spending and concentrate on the remainder of the influences.

In an analysis of inflation-adjusted ("real") spending, the major factor in cost growth during the past 50 years has been the development and diffusion of new medical technology. 11-13 The specific innovations have varied over time — from cardiac procedures to prescription drugs to advances in imaging — but the importance of technology as a whole has not. Estimates suggest that about half the annual increase in U.S. health care spending has resulted from new technology.

The role of technology itself partly reflects other underlying forces, including income and insurance. Richer countries can afford to devote more money to expensive innovations. Similarly, Medicare, Medicaid, and the tax subsidy for employer-provided health insurance have all been implicated in the increased use of medical resources. 14.15

In addition to the technological component, price changes have been an important factor in increased spending. 16,17 Outside of Medicare and Medicaid, the U.S. government does not set or negotiate prices with providers. This contrasts with most other industrialized nations, where governments negotiate prices for the great bulk

of services received by their populations. The outcome of these private-sector price negotiations can thus influence overall spending. For example, the reduction in cost increases under managed care in the 1990s (Fig. 1) is generally attributed to the success of managed-care organizations in negotiating with providers or imposing price reductions on them. The particularly rapid increase in spending in the early 2000s is attributed to the demise of managed care and the ability of some providers to demand higher rates. 18

Changes in the health status of the population — for example, aging and trends in smoking and obesity — are frequently mentioned as causes of cost increases, but so far their effect has been modest. Aging has a much greater effect on the split between public and private spending than on total spending, 20,21 as we discuss below. The increasing prevalence of obesity has been associated with increases in spending over time, but again the effect is small and is offset by the reduced spending growth associated with reductions in smoking. 2224

A controversial question is whether America's huge and growing expenditures on health care have led to increased benefits. Health spending has clearly been associated with health improvements, but analysts differ on whether the benefits justify the cost. Progress over the past 50 years in outcomes in cardiovascular disease, low birth weight in infants, and some cancers has been impressive.²⁵

But evidence of waste is equally impressive. Patients receive too much care in many circumstances, inadequate prevention leads to excessive use of acute care, many prices are still higher than necessary, and administrative costs drive up spending unnecessarily. Cross-national analyses by the Commonwealth Fund have repeatedly documented the comparatively poor performance of the U.S. health system. ²⁶ A variety of studies estimate that as much as 30% of health spending in the United States is wasted. ²⁷⁻²⁹

A CHANGING DYNAMIC?

Given this history, why should anyone expect the future to look any different from the past? Several factors could be changing the underlying dynamics that have driven cost increases in our health care economy.

Medical advances are a driver of costs in the long run, so technology slowdowns may explain some of the reduction in cost growth. Indeed, new developments — especially in the form of expensive blockbuster drugs — are emerging at a slower pace than in previous decades. Of the 10 best-selling drugs in the United States in 2012, all received approval from the Food and Drug Administration before 2004. These trends, along with the spread of tiered formularies in prescription-drug plans, helped lower annual growth in pharmaceutical spending from 10.1% in the period 1993–2003 to 2.3% in 2003–2012.

The future of technological innovation is, of course, unknown. But most forecasts do not call for a large increase in the number of costly new treatments. Approval of new drugs has not increased markedly, and 17% of current pharmaceutical spending goes toward drugs that are expected to go off patent in the next 5 years.³ For this reason, forecasts of spending growth related to pharmaceuticals generally suggest only modest increases from the lows of the past few years,³¹ though some observers are concerned that a wave of costly new biologic agents (for which generic substitutes are scarce) will soon flood the market.³²

The diffusion of existing forms of technology is as important as the development of new ones, and here too there have been major slowing trends. The use of advanced diagnostic imaging grew more than 6% annually from the mid-1990s through the mid-2000s but then flattened.³³ The use of cardiac procedures has slowed as well. For example, despite a proliferation in the number of hospitals performing coronary-artery bypass grafting and the opening of numerous cardiac specialty hospitals in the middle and late 1990s, the overall volume of bypass surgery decreased 20% from the mid-1990s to the mid-2000s.³⁴ The use of cheaper alternative treatments continues to decrease as well.^{35,36}

A variety of factors are at work here. On the demand side, many people are now facing very high cost sharing, and this discourages the use of health services.³⁷ A total of 20% of Americans with employer-sponsored coverage have high-deductible plans (Fig. 2),³⁸ and the typical plan deductible exceeds the typical family's available savings. In addition, many consumers have insurance policies that reward them financially for using lower-cost services.³⁹

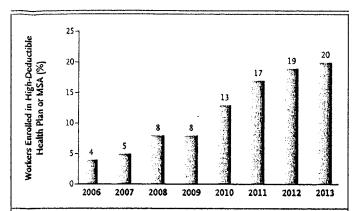


Figure 2. Percentage of Covered Workers Enrolled in a High-Deductible Health Plan or Medical Savings Account (MSA), 2006–2013.

Although greater cost sharing probably explains some of the spending slowdown, this cannot be the whole story. Ryu and colleagues⁴ found that health care expenses have slowed even among workers who were continuously insured with comparable benefits before and during the recent recession.

On the supply side, providers face direct restrictions on utilization, increasing incentives to prescribe less care, or both. The use of some services such as advanced imaging is now monitored. In other cases, purchasers of care — both federal and private — have introduced reforms, such as penalties for hospital-acquired conditions and preventable readmissions, that encourage more efficient care and prevention of costly adverse events. Nearly 10% of Medicare beneficiaries are now enrolled in an accountable care organization,40 and more than 500 hospitals are participating in a Medicare bundled-payment initiative.41 In the private sector, at least 235 health systems have entered into accountable care arrangements with private payers. 42

Evidence suggests that many, though not all, of these payment reforms lead to reductions in utilization and thus cost savings. ⁴³⁻⁴⁵ Preliminary results from the Medicare Acute Care Episode Demonstration project, which bundled hospital and physician payments for a set of orthopedic and cardiovascular procedures, showed significant savings on both services and implantable medical devices. ⁴⁶ Meanwhile, an evaluation of the Alternative Quality Contract offered by Blue Cross Blue Shield of Massachusetts,

which combines a global budget with financial incentives for meeting quality goals, showed 3% total savings in its first 2 years.⁴⁷

More speculatively, there is a strong correlation between the decision to penalize hospitals for high readmission rates and the recent decrease in 30-day readmissions for Medicare patients. 48 Similarly, the reduction in payment because of health care—acquired infections has been accompanied by a reduction in the rates of these infections.

Some authors have suggested that slow cost growth may result from a reduced need for care, since trends in rates of obesity have flattened. Such changes are small as compared with overall medical spending, however. During the 2000s, rates of obesity increased by 3.8% annually, leading to projected spending growth of 0.3% annually; between 2009 and 2010, this increase was cut in half, implying a slowdown of 0.1% in growth annually.

The recent reduction in health care spending appears to have been correlated with slower employment growth in the health care field; this suggests that such changes may continue. Over the past 3 years, the annual growth in the number of employees in the health care workforce averaged 2%, a full percentage point below the 2001–2008 average. Employment growth in the hospital sector has been particularly slow, increasing at an average annual rate of just 1.0% since the beginning of the recession and 0.5% over the past year.

Health care prices also appear to be moderating, although isolating the price component of changes in health care spending is very difficult technically. Through the first 9 months of 2013, health care prices grew at or very close to 1%—the lowest rate since at least 1990.50 Price growth in 2011 and 2012 was a full percentage point higher, but even these readings were significantly below the 3 to 4% increases seen in the early-to-mid-2000s.

As of October 2013, well into the slow but persistent economic recovery, there is no evidence of resurging health care costs.

GOING FORWARD

It is too early to tell whether cost growth will remain slow. For example, in a just-released report, the Office of the Actuary at the Centers for Medicare and Medicaid Services assumes that cost growth will accelerate with economic recovery, though perhaps not to the level seen before the recession.²

It is essential, therefore, to consider the consequences if cost increases return to their historical pattern. Under this scenario, the United States is projected to spend \$5.0 trillion on health services in 2022, and federal health expenses will surge from \$900 billion, or 25% of the federal budget, to \$1.8 trillion, more than 30% of projected federal spending. At every level of government, health care costs would pose a crushing burden: tax-strapped governments would have to raise revenue or continue to cut back on education, housing, transportation, research and development, homeland security, culture, and the arts.

In the private sector, there would be enormous consequences as well. Private insurance coverage decreases as the costs of health insurance increase.52 This would probably continue, with more and more Americans seeking subsidized coverage in health insurance exchanges under the ACA as employers drop coverage. Not only would this increase federal spending (and thus potential deficits), but it would also cut into wage gains for all employees. Wage increases for middle-class workers are inversely related to the cost of health and other benefits. The much-discussed stagnation in U.S. wages, with all its consequences for workers' standard of living and inequality between the very rich and most working Americans, originates to some degree in health spending trends.53

Ultimately, the well-being of a society depends on more than health care. A poor economy is one of the surest paths to national decline. Some analysts are beginning to wonder whether health care profligacy, and the strains that such a situation imposes on society, could fundamentally undermine the economic and social well-being of the United States over the long term.⁵⁴

STRATEGIES TO CONTAIN HEALTH CARE COSTS

Even if spending growth continues to be slow, the pressure to reduce health care expenditures will not abate. The U.S. population is aging, and nearly 70 million Americans are projected to be eligible for Medicare in 2023, up from 50 million now. This will have a small effect on total spend-

ing for care, but it will significantly increase federal spending relative to private spending.^{20,21}

As private managers and public policymakers look for strategies to contain health care costs, they will face two fundamental options. The first is tantamount to rationing services: reducing insurance benefits, increasing cost sharing by users of care, restricting eligibility for programs, and cutting payments to providers. Public and private actors have used all these approaches in recent years, and they will be tempted to deploy them with ever greater vigor.⁵⁵

A second strategy takes the very different direction of trying to reengineer health services to make them more efficient—to go after the one third of spending that is estimated to be wasteful. In recent years, a broad bipartisan array of expert groups have targeted reengineering as the preferred approach to managing the cost-related challenges of our health care system. The reengineering approach includes several key elements: reforming the system of payments to providers, reforming the delivery system, engaging consumers in making better health care choices, making health care data more available, and reducing administrative expenses.

Almost without exception, recent studies of health care costs have recommended discarding the current fee-for-service payment system in favor of having providers share risk for the cost and quality of services. These alternative arrangements could include capitation or partial capitation, global budgeting, and risk-sharing arrangements such as those embodied in the accountable care organization program created by the ACA. ⁶³ A key component of these payment approaches is that providers do better financially when they avoid unnecessary care and deliver higher-value services.

Experts also emphasize the importance of strengthening at least three elements of current health care systems: the availability and usefulness of health information, coordination of care, especially for the sickest patients and those who require the most expensive services, and primary care services.⁶⁴

Analysts believe that with better information and better-designed incentives, consumers can make choices that will enhance the value of the care they receive.⁶⁵ This might involve rewarding patients for choosing providers and organizational arrangements (such as accountable care

organizations and patient-centered medical homes) that are associated with better outcomes and lower costs of care. Tiered networks constitute an early version of this approach to consumer engagement. Ultimately, consumer engagement may also involve helping patients play a greater role in managing their own chronic conditions using new information and new methods of communication.⁶⁶

In addition, whether the goal is to assist providers in improving their performance or consumers in making wise health care choices, data on the performance of the health care system are vital. For example, patients will be unable to make wise economic choices unless they know the prices providers charge and the quality and safety of the care dispensed. The federal government has begun a concerted effort to make Medicare data more publicly available, but combining public and private data remains a considerable challenge.⁶⁷

Another aspect of potential reengineering is that the costs of marketing health insurance and expenses associated with billing and payment are huge sources of inefficiency. The standardization of forms and processes for billing and claims and reduction of insurers' administrative expenses (which have already begun under the ACA but with much more to be done) are viewed by most observers as critical to reengineering our health care system for efficiency.

The increasing consensus concerning these approaches to reengineering health care in the United States, the awareness of savings opportunities, and the threat of resumed growth in health care spending provide an opening for constructive, systemic reform that avoids the pain associated with health care rationing. Regardless of whether per capita expenses resume their pre-recession rates of escalation, these opportunities are likely to stay on the private and public health care agenda for the foreseeable future.

Disclosure forms provided by the authors are available with the full text of this article at NEJM.org.

From the Commonwealth Fund, New York (D.B., K.S.); and the Department of Economics, Harvard University, and the National Bureau of Economic Research — both in Cambridge, MA (D.C.).

- 1. Fuchs VR. The gross domestic product and health care spending. N Engl J Med 2013;369:107-9.
- 2. Cuckler GA, Sisko AM, Keehan SP, et al. National health expenditure projections, 2012-22: slow growth until coverage

- expands and economy improves. Health Aff (Millwood) 2013; 32:1820-31.
- 3. Cutler DM, Sahni NR. If slow rate of health care spending growth persists, projections may be off by \$770 billion. Health Aff (Millwood) 2013;32:841-50.
- 4. Ryu AJ, Gibson TB, McKellar MR, Chernew ME. The slow-down in health care spending in 2009-11 reflected factors other than the weak economy and thus may persist. Health Aff (Millwood) 2013;32:835-40.
- 5. Davis K. National health insurance: benefits, costs, and consequences. Washington, DC: Brookings Institution, 1975.
- Davis K, Anderson G, Rowland D, Steinberg E. Health care cost containment. Baltimore: Johns Hopkins University Press, 1990.
- 7. Blumenthal D, Monroe J. The heart of power: health and politics in the oval office. Berkeley: University of California Press, 2010.
- 8. Davis K. Recent trends in hospital costs: failure of the voluntary effort. Testimony before the House Committee on Energy and Commerce, December 15, 1981.
- Russell LB, Manning CL. The effect of prospective payment on Medicare expenditures. N Engl J Med 1989;320:439-44.
- 10. Kaiser Family Foundation and Altarum Institute. Assessing the effects of the economy on the recent slowdown in health spending. Menlo Park, CA: Kaiser Family Foundation, April 2013.
 11. Newhouse JP. Medical care costs: how much welfare loss? J Econ Perspect 1992;6;3-21.
- 12. Cutler DM. Technology, health costs, and the NIH. Cambridge, MA: Harvard University and the National Bureau of Economic Research, 1995.
- 13. Smith SD, Heffler SK, Freeland MS. The impact of technological change on health care cost spending: an evaluation of the literature. Washington, DC: Health Care Financing Administration, July 2000.
- 14. Finkelstein A. The aggregate effects of health insurance: evidence from the introduction of Medicare, Q J Econ 2007;122: 1-37.
- 15. Feldstein M, Friedman B. Tax subsidies, the rational demand for insurance and the health care crisis. J Public Econ 1977;7:155-78.
- 16. Anderson GF, Reinhardt UE, Hussey PS, Petrosyan V. It's the prices, stupid: why the United States is so different from other countries. Health Aff (Millwood) 2003;22:89-105.
- 17. Laugesen MJ, Glied SA. Higher fees paid to US physicians drive higher spending for physician services compared to other countries. Health Aff (Millwood) 2011;30:1647-56.
- 18. Berenson RA, Ginsburg PB, Christianson JB, Yee T. The growing power of some providers to win steep payment increases from insurers suggests policy remedies may be needed. Health Aff (Millwood) 2012;31:973-81.
- 19. Smith S, Newhouse JP, Freeland MS. Income, insurance, and technology: why does health spending outpace economic growth? Health Aff (Millwood) 2009;28:1276-84.
- 20. Strunk BC, Ginsburg PB, Banker MI. The effect of population aging on future hospital demand. Health Aff (Millwood) 2006;25(3):w141-w149.
- 21. Strunk BC, Ginsburg PB. Aging plays a limited role in health care cost trends. Washington, DC: Genter for Studying Health System Change, September 2002.
- 22. Thorpe KE, Ogden LL, Galactionova K. Chronic conditions account for rise in Medicare spending from 1987 to 2006. Health Aff (Millwood) 2010;29:718-24.
- 23. Thorpe KE, Florence CS, Howard DH, Joski P. The rising prevalence of treated disease: effects on private health insurance spending. Health Aff (Millwood) 2005; Suppl Web Exclusives: W5-317-W5-325.
- 24. Idem. The impact of obesity on rising medical spending. Health Aff (Millwood) 2004;Suppl Web Exclusives:W4-480-W4-486.

- 25. Cutler DM, Rosen AB, Vijan S. The value of medical spending in the United States, 1960-2000. N Engl J Med 2006;355:920-7.
- 26. Davis K, Schoen C, Stremikis K. Mirror mirror on the wall: how the performance of the US health care system compares internationally, 2010 update. New York: The Commonwealth Fund, June 2010.
- 27. Institute of Medicine. Better care at lower cost: the path to continuously learning health care in America. Washington, DC: National Academies Press, 2013.
- 28. Berwick DM, Hackbarth AD. Eliminating waste in US health care. JAMA 2012;307:1513-6.
- 29. Waste and inefficiency in the U.S. health care system. Boston: New England Healthcare Institute, February 2008.
- 30. Nisen M. The top 10 best selling prescription drugs in the United States. Business Insider. June 28, 2012 (http://www.businessinsider.com/10-best-selling-blockbuster-drugs-2012-6).
- 31. IMS Institute for Healthcare Informatics. The global use of medicines: outlook through 2016. Danbury, CT: IMS Health, July 2012.
- 32. Bach PB. Limits on Medicare's ability to control rising spending on cancer drugs. N Engl J Med 2009;360:626-33.
- 33. Lee DW, Levy F. The sharp slowdown in growth of medical imaging: an early analysis suggests combination of policies was the cause. Health Aff (Millwood) 2012;31:1876-84.
- 34. Wilson CT, Fisher ES, Welch HG, Siewers AE, Lucas FLS, U.S. trends in CABG hospital volume: the effect of adding cardiac surgery programs. Health Aff (Millwood) 2007;26:162-8.
- 35. Riley RF, Don CW, Powell W, Maynard C, Dean LS. Trends in coronary revascularization in the United States from 2001 to 2009: recent declines in percutaneous coronary intervention volumes. Circ Cardiovasc Qual Outcomes 2011;4:193-7.
- 36. Chandra A, Staiger DO. Productivity spillovers in healthcare: evidence from the treatment of heart attacks. J Polit Econ 2007; 115:103-40.
- 37. Manning WG, Newhouse JP, Duan N, Keeler EB, Leibowitz A, Marquis MS. Health insurance and the demand for medical care: evidence from a randomized experiment. Am Econ Rev 1987;77:251-77.
- 38. Kaiser Family Foundation, Health Research and Educational Trust. Employer health benefits: 2013 annual survey. Menlo Park, CA: Kaiser Family Foundation, August 2013.
- 39. Robinson JC. Insurers' strategies for managing the use and cost of biopharmaceuticals. Health Aff (Millwood) 2006;25:1205-17.
- 40. More doctors, hospitals partner to coordinate care for people with Medicare. Baltimore: Centers for Medicare and Medicaid Services, January 10, 2013 (http://www.cms.gov/apps/media/press/release.asp/Counter=4501).
- 41. CMS announces new initiative to improve care and reduce costs for Medicare. Baltimore: Centers for Medicare and Medicaid Services, January 31, 2013 (http://www.cms.gov/apps/media/press/release.asp?Counter=4514).
- 42. Petersen M, Muhlstein D, Gardner, P. Growth and dispersion of accountable care organizations: August 2013 update. Washington, DC: Leavitt Partners, August 2013.
- 43. Levin DC, Bree RL, Rao VM, Johnson J. A prior authorization program of a radiology benefits management company and how it has affected utilization of advanced diagnostic imaging. J Am Coll Radiol 2010;7:33-8. [Erratum, J Am Coll Radiol 2010;7:235.]
- 44. Lee DW, Rawson JV, Wade SW. Radiology benefit managers: cost saving or cost shifting? J Am Coll Radiol 2011;8:393-401.
- 45. Eijkenaar F, Emmert M, Scheppach M, Schöffski O. Effects of pay for performance in health care: a systematic review of systematic reviews. Health Policy 2013;110:115-30.
- 46. Herman B. 2 Major lessons from CMS' bundled payment ACE demonstration. Becker's Hospital Review. April 3, 2012 (http://www.beckershospitalreview.com/hospital-physician-relationships/2-major-lessons-from-cms-bundled-payment-ace-demonstration.html).

- 47. Song Z, Safran DG, Landon BE, et al. The 'Alternative Quality Contract,' based on a global budget, lowered medical spending and improved quality. Health Aff (Millwood) 2012;31:1885-94.
- 48. Council of Economic Advisors. Economic report of the President. Washington, DC: The Council, March 2013.
- 49. Center for Sustainable Health Spending. Insights from the Bureau of Labor Statistics (BLS): October 2013 employment data. Ann Arbor, MI: Altarum Institute, November 2013.
- 50. Idem. Insights from monthly price indices through October 2013. Ann Arbor, MI: Altarum Institute, November 2013.
- 51. The budget and economic outlook: Fiscal Years 2013 to 2023. Washington, DC: Congressional Budget Office, February 2013.
- 52. Chernew M, Cutler DM, Keenan PS. Increasing health insurance costs and the decline in insurance coverage. Health Serv Res 2005;40:1021-39.
- Emanuel EJ, Fuchs VR. Who really pays for health care? The myth of "shared responsibility." JAMA 2008;299:1057-9.
- 54. Chernew ME, Baicker K, Hsu J. The specter of financial Armageddon health care and federal debt in the United States. N Engl J Med 2010;362:1166-8.
- 55. Davis K, Guterman S. Achieving Medicare and Medicaid savings: cutting eligibility and benefits, trimming payments, or ensuring the right care. New York: The Commonwealth Fund, July 2011.
- 56. The moment of truth: report of the national commission on fiscal responsibility and reform. Washington, DC: National Commission on Fiscal Responsibility and Reform, December 2010.
- 57. Bending the curve: person-centered health care reform, a framework for improving care and slowing health care cost growth. Washington, DC: Brookings Institution, April 2013.
- 58. Partnership for Sustainable Health Care. Strengthening affordability and quality in America's health care system. Princeton, NJ: Robert Wood Johnson Foundation, April 2013.
- Curbing costs, improving care: the path to an affordable health care future. Washington, DC: National Coalition on Health Care, May 2012.
- 60. Emanuel E, Tanden N, Altman S, et al. A systemic approach to containing health care spending. N Engl J Med 2012;367:949-54.
- 61. A bipartisan Rx for patient-centered care and system-wide cost containment. Washington, DC: Bipartisan Policy Center, April 2013.
- 62. Commonwealth Fund Commission on a High Performance Health System. Confronting costs: stabilizing U.S. health spending while moving toward a high performance health care system. New York: The Commonwealth Fund, January 2013.
- 63. Guterman S, Schoenbaum SC, Davis K, et al. High performance accountable care: building on success and learning from experience. New York: The Commonwealth Fund, April 2011.
- 64. Blumenthal D. Performance improvement in health care—seizing the moment. N Engl J Med 2012;366:1953-5.
- 65. Greene J, Hibbard JH, Sacks R, Overton V. When seeing the same physician, highly activated patients have better care experiences than less activated patients. Health Aff (Millwood) 2013; 32:1299-305.
- 66. Ricciardí L, Mostashari F, Murphy J, Daniel JG, Siminerio EP. A national action plan to support consumer engagement via e-health. Health Aff (Millwood) 2013;32:376-84.
- 67. Health Data Initiative (HDI). Washington, DC: Department of Health and Human Services (http://www.hhs.gov/open/initiatives/hdi/).
- **68.** Pozen A, Cutler DM. Medical spending differences in the United States and Canada: the role of prices, procedures, and administrative expenses. Inquiry 2010;47:124-34.
- 69. Cutler D, Wikler E, Basch P. Reducing administrative costs and improving the health care system. N Engl J Med 2012;367: 1875.9

DOI: 10.1056/NEJMhpr1310415
Copyright © 2013 Massachusetts Medical Society.